## A Parent Guide to Microsoft Teams

St. Michael's C of E, Sunninghill



Introduction

St Michael's

**How do I access Microsoft Outlook?** 

**How do I access Microsoft Teams?** 

How do I join my child's Teams meeting?

#### Introduction

## Introduction: Microsoft Teams

- Microsoft Teams is a digital platform allowing teachers to meet with their classes more personally, via 'video conferencing'.
- Microsoft Teams is a safe and secure environment that lets teachers communicate with their pupils.



# Microsoft Teams at St. Michael's

## St Michael's C of E Primary School, Sunninghill



At our school, we will be using Microsoft Teams to allow teachers and pupils to virtually meet on a **weekly basis**, where possible.



Teachers are providing **remote learning** opportunities, as outlined by our Remote Learning Policy.



We expect pupils to follow our **Remote Learning Agreement** [located at the end of the Remote Learning Policy], and to only use the school email address for school purposes.



## How do laccess Microsoft Outlook?

"I've received my child's email address and password: What do I do next?"

01

You will have received your child's e-mail address and password via email. This will have been sent to your own email address via the School Office. If you have not received this, please let the Office know.

02

The e-mail address will provide access to:-

Office 365 https://www.office.com/

In the first instance, please ensure that you open **Microsoft Outlook** within Office 365 to view your child's email.

03

Teachers will have emailed the Microsoft Teams invitations to your child's email address from Year Group Account Emails.

04

Upon opening your child's email, please accept the meeting by clicking on 'Yes' or the green tick towards the top right-hand-side of the email.

Please note, children will have to join the meeting from their **school account**.

# How do laccess Microsoft Teams?

#### Two ways to use Microsoft Teams:

- 1) Web Browser: www.teams.microsoft.com
- 2) Teams App: You can download the Teams App to your computer, laptop, tablet or phone. Information about downloading the App can be located here:www.microsoft.com/engb/microsoft-teams/downloadapp



## How do l'access Microsoft Teams on different devices?





1) In Windows, click Start, followed by Microsoft Teams



- 2) On Mac, go to the Applications folder and click on Microsoft Teams
- 3) On a **mobile device**, tap the **Teams** icon, once you have downloaded this from your device's App Store.



Step 2: Sign in with your pupil's email address and password



How do I join my child's Teams meeting?

## Joining a Teams meeting from the App (Recommended)



From your Calendar on Microsoft Teams, select **Join** on a meeting before it's started or one that's in progress.



Turn on your camera.

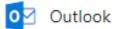


Choose your audio settings.



Select Join Now.

#### Apps



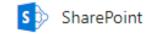




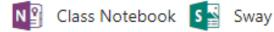












### Joining a Teams meeting from the Web Browser



#### **Select**

In your email invite, select 'Click here to join meeting'.



#### Click

You have three choices:
If you wish to continue
with the web browser,
click 'Continue on this
browser'.



#### **Type**

Type your **name** 

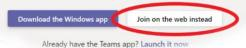


#### Choose

Choose your **audio** and **video** settings. Select **Join Now.** 



Experience the best of Teams meetings with the desktop app



#### Useful Links

Information within this document has been sourced from Microsoft Office

#### **Microsoft Teams: Video Training**

https://support.microsoft.com/enus/office/microsoft-teams-video-training-4f108e54-240b-4351-8084-b1089f0d21d7

#### Microsoft Teams: Join a Teams Meeting

https://support.microsoft.com/en-us/office/join-a-teams-meeting-078e9868-f1aa-4414-8bb9-ee88e9236ee4

#### Questions





Please direct all queries to our Office at St. Michael's Primary.

We thank you in advance for your patience and co-operation.