

<u>Year 2</u>

Comprehension

<u>Microhabitats</u>

<u>Useful words</u>

binoculars

creatures

predators



© 2017 to present Blossoming Minds Teaching Resources - All Rights Reserved

<u>Microhabitats</u>

A <u>habitat</u> is the place where an animal or plant chooses to make its home. This might include a woodland, a desert, the ocean or the rainforest.



In every habitat, there are lots of microhabitats, such as trees, ponds and hedgerows.

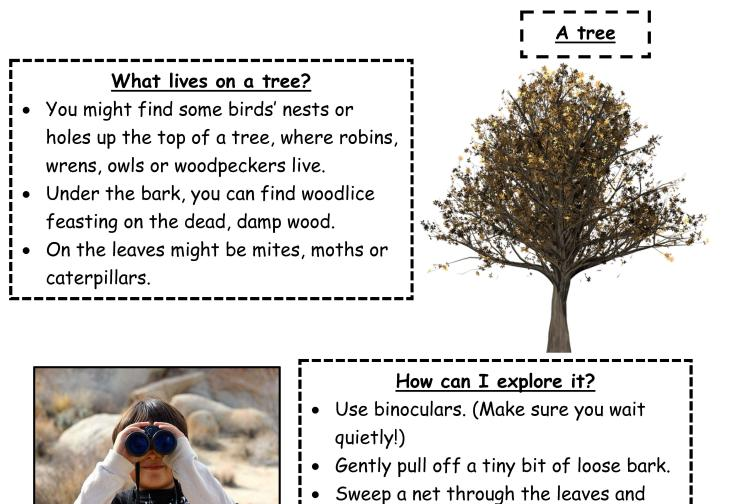
This booklet will help you find out about some of the microhabitats you might come across in a woodland...

Questions

1. Tick three examples of habitats.

Animal	Woodland	
Ocean	Rainforest	

2. Write one example of a microhabitat.



see what you find in your net.

Questions

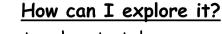
3. Write 3 birds you might find living on the top of a tree.

4. On which part of the tree will you find a mite?

5. What should you use to sweep through the leaves?

What is it?

The floor of a woodland is covered in leaves. These leaves are the perfect home for mini-beasts!



- Ask your teacher to take you somewhere you will find lots of leaves.
- Use a paintbrush to hunt gently through the leaves and brush any creatures into jars.
- Or collect a pile of leaves and spread them out on large white paper.

What will I find?

You might discover beetles, slugs, snails, centipedes, millipedes, earwigs, caterpillars and many more!

<u>Questions</u>

- 6. Where will you find leaf litter?
- 7. What will you need to take with you to help you look in the leaf litter? Tick three.

Paintbrush	Jars	
White paper	Spade	

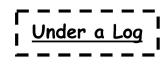
8. Find and copy one word meaning 'gather.'





Leaf-Litt







How can I explore it?

- Choose small logs and gently roll them over.
- Collect some of the mini-beasts by brushing them into a pot.
- Don't forget to put them back before you roll the log back down!

<u>What will I find?</u> Under logs there is lots of dead wood and other insects to eat and it is a perfect spot to hide from predators. You might find millipedes, slugs or snails.



Questions

- 9. What should you do before you roll the logs back?
- 10. Why do you think you should choose small logs?
- 11. Why do some creatures choose to make their home under logs? Write two reasons.







Thank you for purchasing this resource from our shop. If you have any questions, comments, or requests please do email us at: <u>blossomingminds@hotmail.com</u>.

You can see more of our products on the TES - <u>https://www.tes.com/teaching-</u> resources/shop/blossomingminds



Blossoming Minds Teaching Resources Terms of Use

Permission granted to the purchaser of this resource to reproduce for personal and educational use only. Reproduction, distribution and lending for use by additional teachers, staff or educational providers is prohibited. Commercial copying, hiring and lending is prohibited. No part of this publication may be reproduced, distributed or transmitted without the written permission of the author. Posting in whole or in part on the internet in any form including on classroom/personal websites or network drives, is prohibited We retain the copyright, and reserve all rights to this product.

You may:	<u>You may not:</u>
 use and copy this resource for your own classroom or for your own personal use. pin, review or refer to this resource in blog posts, at seminars, professional development, workshops, or other similar venues, provided you link back to our shop and credit us as the author. 	 sell this resource or any part of it. share or copy this resource for others, including but not limited to, other teachers, staff or educational providers. email this resource to others. post this resource or any part of it online, including on a personal, classroom or school website. claim this work as your own.

All images are courtesy of:

www.pixabay.com