

# St Michael's Monthly



## WELCOME TO THE CHRISTMAS SPECIAL!!!

Hello and welcome to St Michael's Monthly! It's Mia and Mimi (back again!) for another issue. This month is the lead up to Christmas and we are all looking forward to having a bit of fun in these strange times!

#### AWARDS THIS MONTH!

To start with we would like to congratulate our friends who have earnt awards this month when they showed the 6RS in their daily work.

#### RESPECTFUL:

YRR: Samuel & Ella YR1: Lois & Phoebe YR2: Lucy & Henry YR3: Charlotte & Charlie

YR4: Luca & Ollie YR5: Florence & Molly YR6: Jax & Sophia F

#### REFLECTIVE:

YRR: WHOLE CLASS YR1: Hugo & Thomas YR2: Francesca & Ellie YR3: Tom & Devs YR4: Dylan & Madiha YR5: Anish & Luke YR6: Bella & Samuel

















On Wednesday the 2nd of December the school once again honoured the tree trimming tradition when each class made a beautiful decoration to hang on a branch and ... THREE TWO ONE the lights started to twinkle. Both KST1 and two had separate services as normal and, although parents couldn't watch, everyone thoroughly enjoyed humming under our breath to Away in a Manger.







St Michael's Monthly Issue 3







#### STRICTLY A SUCCESS!!!

St Michaels thoroughly enjoyed Scott coming in to visit and teach us these amazing dances. For a special treat you can buy a DVD of it all via so you and your family can spend Christmas watching St Michaels rock the stage!!! We were lucky enough to get an interview with the Strictly and St Michaels choreographer... Scott!

Scott loves working with professionals on strictly such as Janette and Aljaz (his two favorite dancers) as they inspire him to be the best he can be. He also loves working in schools to try and give back the experience he was given. Scott's favorite style of dance is tap and one top tip he gives to aspiring dancers (we know you're out there!) is: NEVER STOP LEARING!





#### READING AND RECOMMENDATIONS!!!

Reading is like a portal that can take you to magical new worlds which can help you forget your worries and doubts, as well as helping in many different subjects as well as contributing hugely in later life. These are some fantastic books for everyone's levels of reading that you can really get your teeth into (not literally I hope!)

If you have any recommendations for any year groups for next month, please let us know!

YRR: If you give a mouse a cookie

YR1: 100 Cats

YR2: Cops and Robbers

YR3: Horrid Henry


YR4: The Night Bus Hero

YR5: I am Malala


YR6: Time Traveling With a Hamster,

Eye of The North

















#### LET'S SEE WHAT OUR CLASSES ARE GETTING UP TO...

YR5: YR5 performed the Lindy-hop and they are going to tell you all about it.

Doing the dancing was tricky at first but after we practised, we began to understand it more. Everyone had put a lot of effort into making sure that we were happy with the steps. Scott was an awesome dance teacher and really motivated us. All of us had lots of fun and some of us even wore costumes. We were very excited to film The Lindy Hop so our parents can see us. We really enjoyed ourselves and we would all like to say a big thank you to Scott!

**YR4**: YR4 danced the Cha Cha...

In what a newly one parity thorographer same in every form learn a new data year a learner that has he hiple that you that in its very different and hip nowest fore your stands of the moment of the high and of the part growing and with the stand of the year of wear in the stand not your learning it and I think to the other shillers in the stand had your or wear the tricky more was the author theat: Harry is and Elizabeth had a few roads about the sha that is a latter dame.

We would also and will are nee: Then we would put that was regular or weath allow one we would also and thine, were Book and thine that we would full our roads like a watter and spin and go onto the form being held up by the hand the girts would not inselline you and then we would stend up and alide then we would that they girts and then we would the dame in and thin we would the other way and the shall be do that when who and then we would also the other way and to do that when who and then he would or it again. We sould it to her audite. I can walt until we so it again. We sould it to her audite. I can walt until we so it again. We sould it to her audite. I can walt until we so it again.

YR2: YR2 performed the famous (and traditional) waltz!

"Year 2 performed a ballroom dance routine, using steps from the Viennese Waltz and the American Smooth. The children elegantly danced to the famous Christmas song, "It's the Most Wonderful Time of the Year" by Andy Williams."



#### YR6:

YR6 performed the Charleston (which was very fast!) Lola and Sophia K will tell you about this performance...

Earlier this month, a fantastic choreographer called Scott came in and taught us how to do a variety of dances. In YR6, we did the Charleston with swivels and lots of quick footwork! It was an awesome experience and we will always remember it as a lovely memory for YR6.


#### ROBIN CLASS

On the 10th of December Robin Class performed the WRIGGLY NATIVITY! It was a beautiful performance that made us all really think about the Christmas story. Though we couldn't sing along to the fantastic songs as usual it was still a lot of fun humming instead! It was an amazing retelling of the story we all know and love. Well done reception!

#### **YR3**:

#### YR3 danced the jive!

Here is a recount of their strictly journey!



## YR1: YR1 danced the... YOU GUESSED IT... SAMBA!!!

Year 1 really enjoyed their dance sessions with Scott. They learnt some Samba steps which were quite challenging. The children especially enjoyed learning the fast wiggles and quick footwork. The Samba is a fast party style dance which originally came from Cuba. Owl Class said the best part of the week was wearing their sparkly costumes and being filmed because they knew the dance really well by the end of the week. They are looking forward to sharing their perfor-

Tree trimming - Owl class made felt baubles. The children had fun sewing felt pieces together using a running stitch and decorating their decorations with glitter glue. The children thought sewing was very difficult but felt it would get easier if they kept practising. They would like to do more sewing next term.













# CHALLENGE OF THE MONTH!!!

Reuse your waste such as plastic or cardboard and transform it into something new and practical!



Now lets have a quick chat with one of our most fun and festive teachers Miss Ashdown!

Mrs Ashdown said that her favourite Christmas movie is definitely The Santa Clause (and yes I mean with an E at the end) and she has fond memories of playing a game with her grandpa when they put their lips over their teeth and tried to recite fruit names. It wasn't the easiest game and she vividly remembers rolling around on the floor laughing! Maybe your families can have a go at it this Christmas. Mrs Ashdown enjoys Christmas because everyone is smiley and happy and she can wear any silly clothes she wants and no one will care! Christmas makes her feel lucky as some people don't get to experience the festive cheer because there unfortunate circumstances.





## CHRISTMAS JUMPER DAY!!!

On Friday our School celebrated... You guessed it CHRISTMAS JUMP-ER DAY!!! It was lots of fun and the whole school loved wearing the warm cozy which portrayed a fun festive feel. Some people even had flashing lights and music on their jumpers. Even some of the teachers dressed up!



## **DECORATIONS!!!**

For a Christmassy change we have decided to display each classes Tree Trimming decorations rather than showing their wonderful writing (which we are sure are as descriptive and amazing as ever!)







YR6



YR1



YR2



YR4



RECOMMENDED

	7			8	5			
		5	3			8		1
	3		7	1			4	
7				9		4	1	
		9	8	4	2	3		
	4	3		5				6
	6			7	4		8	
3		7			8	1		
			9	3			6	

HERE ARE SOME FUN GAMES AND PUZZLES YOU CAN BE GETTING UP TO THIS MONTH!

### **SCAVENGER HUNT**

Tick them off when you find them!



- .A Christmas jumper
- .A stocking
- .A cracker
- .A mince Pie
- .A Christmassy ingredient
- .A warm Winter Coat
- .Someone in need of help (you could help them)

We would love to see any pictures or interesting things you find. Have fun!





# Christmas Word Search



carol	Christmas	holly	
merry	presents	Santa	
star	tree	wreath	

Copyright 6 www.ActivityVillage.co.uk - Keeping Kids Busy

A CHANCE OF WINNING A PRIZE COMPLETE ONE OF THESE PUZZLES AND PASS IT VIA YOUR TEACHER TO YR6! AND THE LUCKY CHILD WILL GET A PRIZE!